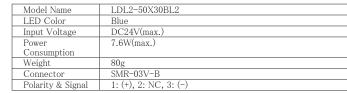
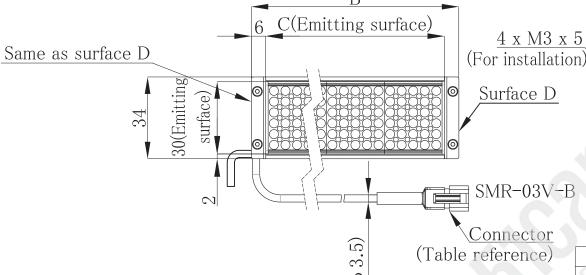
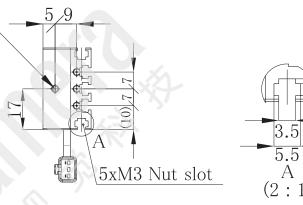
LDL2-50X30BL2



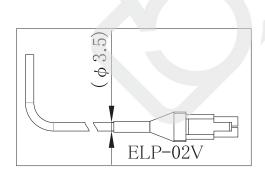
Unit: mm





	2.5
3.5	2.
$ \begin{array}{c} 3.3 \\ A \\ (2:1) \end{array} $	

	Model	Power consumption	Dimension B	Dimension C	Connector
	LDL2-26X30(SW2/RD2/BL2)	3.8W	38	26	
3	LDL2-50X30(SW2/RD2/BL2)	7.6W	62	50	- - -
	LDL2-74X30(SW2/RD2/BL2)	12W	86	74	
	LDL2-98X30(SW2/RD2/BL2)	16W	110	98	
	LDL2-122X30(SW2/RD2/BL2)	19W	134	122	SMR-03V-B ①:+(Brown) ②:NC ③:-(Blue)
	LDL2-146X30(SW2/RD2/BL2)	23W	158	146	
	LDL2-170X30(SW2/RD2/BL2) *	27W	182	170	
	LDL2-194X30(SW2/RD2/BL2) *	31W	206	194	
	LDL2=218X30(SW2/RD2/BL2)	35W	230	218	
	LDL2-242X30(SW2/RD2/BL2) *	38W	254	242	
	LDL2-266X30(SW2/RD2/BL2)	42W	278	266	
	LDL2-290X30(SW2/RD2/BL2) *	46W	302	290	
	LDL2=314X30(SW2/RD2/BL2) *	50W	326	314	
	LDL2-338X30(SW2/RD2/BL2) *	53W	350	338	
	LDL2-362X30(SW2/RD2/BL2) *	57W	374	362	
	LDL2=386X30(SW2/RD2/BL2) *	61W	398	386	ELP-02V ①:+(Brown) ②:-(Blue)
	LDL2-410X30(SW2/RD2/BL2) *	65W	422	410	
	LDL2-434X30(SW2/RD2/BL2) *	69W	446	434	
	LDL2-458X30(SW2/RD2/BL2) *	72W	470	458	
	LDL2-482X30(SW2/RD2/BL2) *	76W	494	482	
	LDL2-506X30(SW2/RD2/BL2) *	80W	518	506	1



* BTO

Copyright(C) 2015 CCS Inc. All rights reserved. Reproduction or photocopy without permission is prohibited.

CCS Inc.